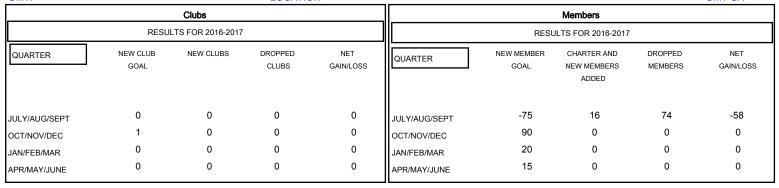


## MONTHLY MEMBERSHIP PROGRESS REPORT

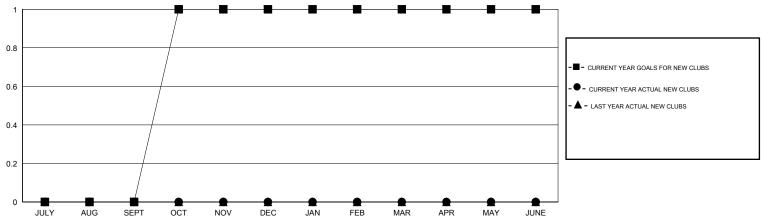
District 2 X1

Results as of: 7/31/2016

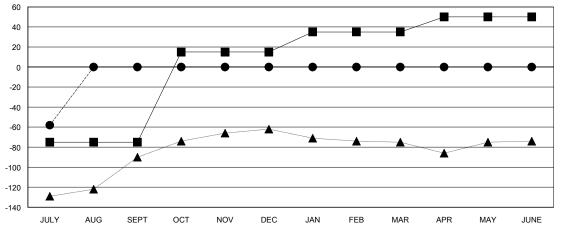
## GMT: HAL GRIFFIN LOCATION TEXAS GMT CA 1



## GOALS AND ACTUAL NEW CLUBS CUMULATIVE



## GOALS AND ACTUAL MEMBERS CUMULATIVE



-■-	CURRENT YEAR GOALS FOR NEW
MEMA	EDS

CURRENT YEAR ACTUAL MEMBERS

- ▲ - LAST YEAR ACTUAL MEMBERS

DROPPED CLUBS: 0	
DROPPED MEMBERS	
DECEASED	3
CLUB CANCELLED	0
OTHER	71
TOTAL	74

6 CLUBS OF 61 ADDED 1 OR MORE NEW MEMBERS	GENDER DISTRIBU MALE FEMALE	TION 1,188 (67.31%) 577 (32.69%)	
CLICK HERE FOR HEALTH ASSESSMENT DATA	FAMILY UNIT MEMBERS HEAD OF HOUSEHOLD		323 156

NON-HEAD OF HOUSEHOLD

167